
Project 1 - Screen Project 2 - Inhabitable Wall Paige Ofield



PHOTOS OF CABBAGE




Drawing 1: Focused on Change in Density



Drawing 2: Focused on increase of Density Pattern Evolution













SCREEN PROJECT
MODEL ONE OF FOUR
FRUIT / VEGETABLE: CABBAGE













SCREEN PROJECT
MODEL TWO OF FOUR
FRUIT / VEGETABLE: CABBAGE





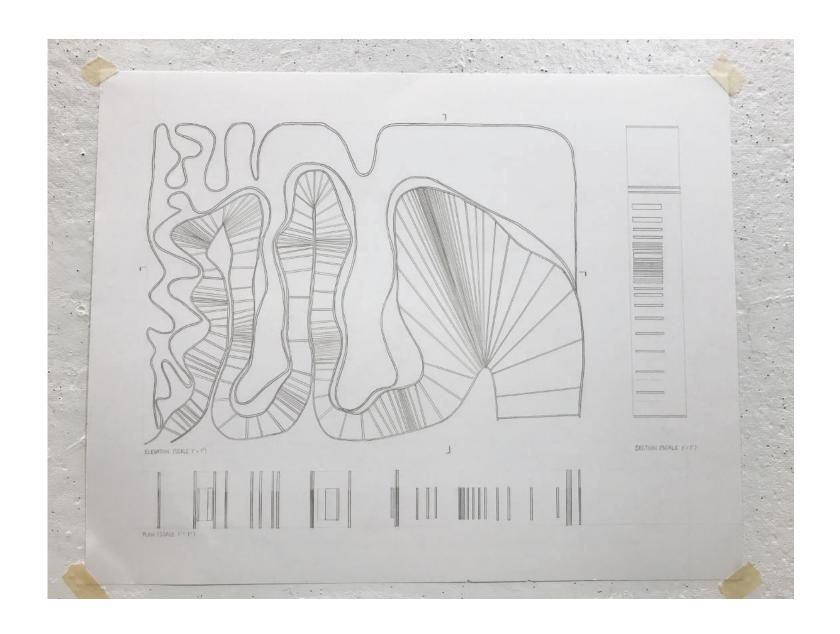








SCREEN PROJECT
MODEL THREE OF FOUR
FRUIT / VEGETABLE: CABBAGE




SCREEN PROJECT
DRAWING OF MODEL THREE OF FOUR
ELEVATION, PLAN, SECTION
FRUIT / VEGETABLE: CABBAGE





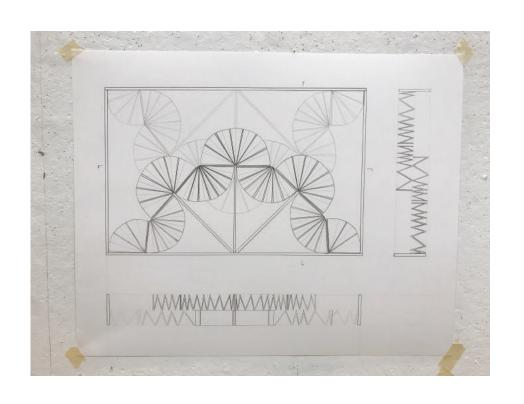









SCREEN PROJECT
MODEL FOUR OF FOUR - FINAL
FRUIT / VEGETABLE: CABBAGE






SCREEN PROJECT
DRAWING OF MODEL FOUR OF FOUR - FINAL
ELEVATION, PLAN, SECTION AND ISOMETRIC
FRUIT / VEGETABLE: CABBAGE















Wall Project Model One of Three



















WALL PROJECT
MODEL TWO OF THREE
BOOK STORE / TEA SHOP











Pull Out Table Close Ups - Process

Wall Project Model Two of Three - Close Ups Book Store / Tea Shop




BOOK SHELF CLOSE UP




TEA LEAF CONTAINTER CLOSE UP


















Wall Project
Model Three of Three - Final
Book Store / Tea Shop









Pull Out Table Close Ups - Process


Wall Project - Final Model Three of Three - Close Ups Book Store / Tea Shop





BOOK SHELF CLOSE UP




TEA LEAF CONTAINTER CLOSE UP











To-scale Book Shelf Insert Model












To-scale Tea Leaf Container Insert Model






To-scale Pull Out Table Insert Model






Making Process - First Model Hexagons





Making Process - Second Model Hexagons and Caps





Making Process - Third Model Hexagons and Caps



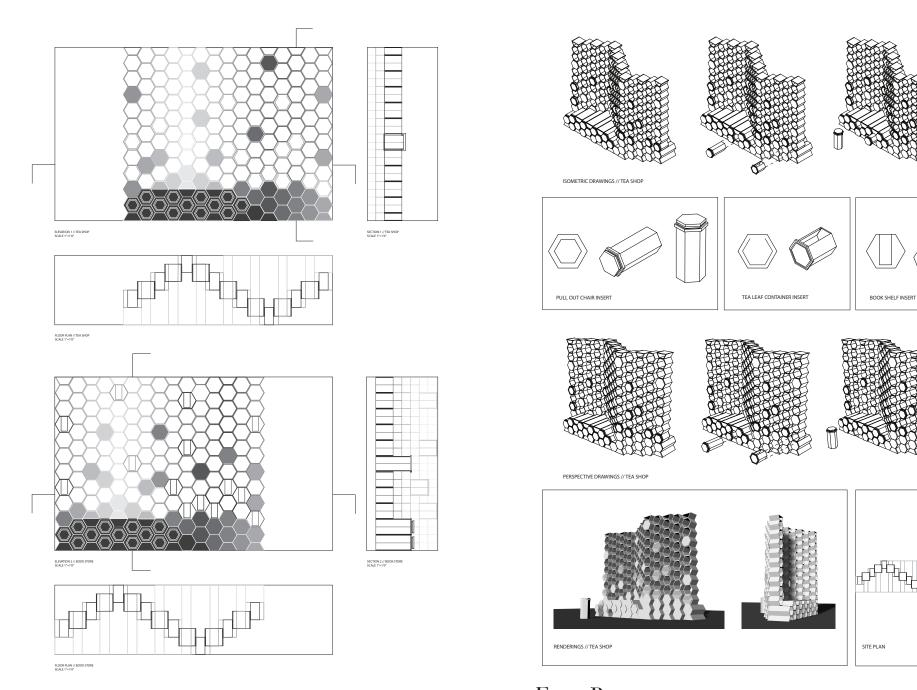
Mood Board One General Hexagon Shape and Structure

Mood Board Two

Specific examples in relation to stores.


LEFT SIDE: INSPIRATION FOR TEA LEAF CONTAINERS

RIGHT SIDE: INSPIRATION FOR BOOK SHELFS



Final Drawings
2 Elevations, 2 Sections, 1 Plan.

Final Board
Isometric & Perspective Drawings.
Renderings and Site Plan



Final Perspective Rendering Scale Models for Reference.